# INFINITIOE ONTARIO

2192 Inland Empire Blvd - Ontario, CA 91764 www.**INFINITI**of**ONTARIO**.com (909) 625-8990

This brochure is intended for general descriptive and informational purposes only. It is subject to change and does not constitute an offer, representation or warranty (express or implied) by Nissan North America, Inc. Interested parties should confirm the accuracy of any information in this brochure as it relates to a vehicle directly with an INFINITI Retailer before relying on it to make a purchase decision. Nissan North America, Inc., reserves the right to make changes, at any time, without prior notice, in prices, colors, materials equipment, specifications, and models and to discontinue models or equipment. Due to continuous product development and other pre- and post-production factors, actual vehicle, materials and specifications may vary from this brochure. Some vehicles shown with optional equipment. See the actual vehicle for complete accuracy. Availability and delivery times for particular models or equipment may vary. Specifications, options and accessories may differ in Hawaii, U.S. territories and other countries. For additional information of availability, options or accessories, see your INFINITI Retailer or visit INFINITI website.

Final production vehicle may vary. Always wear your seat belt, and please don't drink and drive. ©2017 INFINITI. IN-20618 Reorder #18503i (12/17, 45K, CG) C Reducing our envir stock that is certified to contain a minimum of 10% post-consumer waste materials.

## QX50





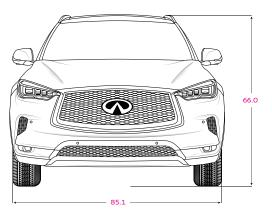
### TECHNICAL SPECS

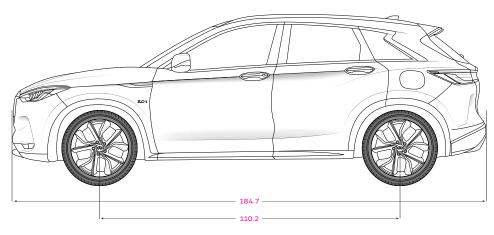
### EXTERIOR DIMENSIONS Coefficient of drag Turning diameter, curb-to-curb (feet) INTERIOR DIMENSIONS

INTERIOR BIMENSIONS	
Cargo volume behind 2nd-row seats in upright position — without / with panoramic moonroof (cubic feet)	31.4 / 31.1
Head room, Front / 2nd-row – without / with moonroof (inches) – Front / 2nd row	41.0 / 39.1 / 40.0 / 38.4
Leg room, Front / 2nd-row (inches)	39.6 / 38.7
Passenger volume – without / with panoramic moonroof (cubic feet)	135.8 / 133.3

WEIGHT AND CAPACITY	
Curb weight, FWD - Pure / Luxe / Essential trim levels (lbs)	3,810 / 3,821 / 3,827
Curb weight, AWD - Pure / Luxe / Essential trim levels (lbs)	3,940 / 3,951 / 3,957
Fuel capacity (gallons)	16.0

See infiniti.com for complete list of specifications.





All dimensions are measured in inches.

1 Available on select models. 2 Cargo and load capacity limited by weight and distribution. Always secure all cargo. 3 PFCW is intended to warn you before a collision occurs; it cannot prevent a collision. Speed and other limitations apply. See Owner's Manual for details. 5 Available services/features may be shown. Compatible connected device may be required. Only use services/features and device when safe and legal to do so. Subject to GPS and wireless network availability and connection, and system/technology limitations. Test: rates/data usage/subscription may apply. See Owner's Manual for details. 5 Available services/features may be shown. Compatible connected device may be required. Only use services/features and device when safe and legal to do so. Subject to GPS and wireless network availability and connection, and system/technology limitations. Test rates/data usage/subscription may apply. See owner's manual or www.lnfinitiUSA.com/intouch/important-information. 6 Parking aid/convenience feature. Cannot completely eliminate blind spots. May not detect every object and does not warm of moving objects. Always check surroundings and turn to look behind you before moving exhicle. 7 Driving is serious business and requires you full attention. If you have to use the connected device while driving, exercise extreme caution at all times so full attention may be given to vehicle or object around you. 9 AVM with MOD cannot completely eliminate blind spots and may not detect every object. MOD operates at vehicle or object around you. 9 AVM with MOD cannot completely eliminate blind spots and may not detect every object. MOD operates at vehicle or object and speed elimitations apply. Always check surroundings and turn to look behind you before moving vehicle. 10 The Sonar System is a convenience, not a substitute for proper parking and/or backing procedures. Always check that it is safe to do so before moving vehicle. May not detect every object. 11 State laws may apply; review local laws before ouising. 12 EQL wil

Bose is a registered trademark of Bose Corporation. HomeLink is a registered trademark of Gentex Corporation. Final production vehicle may vary.



### TO GO BEYOND

For those who dare to define themselves beyond the usual measures, there's INFINITI—an experience that challenges the limits of what's possible. See this take shape on the all-new INFINITI QX50, where design is elevated to an aspirational aesthetic and innovative technology empowers you to do more than you thought possible. Begin by crafting your QX50 for your personal journey. Every selection is designed around you, and your drive to go beyond.



start with a blank canvas It's the only way to create something that the world has never seen—a 5-door crossover that embodies the perfect balance of dynamism and purpose with INFINITI boldness. A new clamshell hood wraps over the fender. The large wheel-to-body ratio translates into daring proportions, while eye-inspired I-LED headlights in the Sensory Package speak to the future.

REFUSE TO COMPROMISE The biggest revolution in the internal combustion engine since its inception, the INFINITI Variable Compression Turbo is the world's first production engine that continuously transforms to optimize both power and efficiency. The multilink system flexes to lower the compression ratio when more power is needed and relaxes to raise the compression ratio when fuel efficiency is desired.





### WHEEL CHOICES





19 X 7.5-INCH SILVER-PAINTED ALUMINUM-ALLOY WHEELS

20 X 8.5-INCH DARK-PAINTED ALUMINUM-ALLOY WHEELS\*

### **EXTERIOR COLORS**




INFINITI has taken care to ensure that the color swatches presented here are the closest possible representations of actual vehicle colors. Swatches may vary slightly due to the printing process and whether viewed in daylight, fluorescent or incandescent light. Please see the actual colors at your local INFINITI Retailer. \*Additional cost applies for this option.


### ADD DISTINCTION



### INTERIOR COLORS



### INTERIOR TRIM



INFINITI has taken care to ensure that the color swatches presented here are the closest possible representations of actual vehicle colors. Swatches may vary slightly due to the printing process and whether viewed in daylight, fluorescent or incandescent light. Please see the actual colors at your local INFINITI Retailer. \*Additional cost applies for this option. \*Sensory Package only. \*\*Autograph Package only.

### **ENHANCE YOUR CAPABILITIES**

How will your QX50 come to life? Start with a modern interior that offers a trio of premium materials. Press a button and command the road with ease during traffic and long drives. Select advanced technologies that look out for you and empower you to do more, mile after mile.

SHOW YOUR SIGNATURE Express your unique personality with an interior as modern as you are. Choose the premium look of white semi-aniline leather seats with blue piping, a brown Ultrasuede® headliner and blue Ultrasuede® accents in the Autograph Package. Then illuminate the mood with extended interior ambient lighting in the Sensory Package that highlights the asymmetrical dash, console, door panels and footwells in a soft amber.

ADAPT TO ANYTHING Whatever comes your way, know that you are ready. Sliding second-row seats slide fore and aft almost 6-inches giving you the flexibility to enhance legroom or fit a child stroller lengthwise in the cargo area. Opt for the Sensory Package and step up to greater ease and convenience. A Motion Activated Liftgate automatically opens with a swing of your foot under the rear bumper for hands-free entry.

PUSH FOR LESS STRESS When technology advances to enhance the driver, you can cruise, follow and steer more effortlessly. Introducing INFINITI ProPILOT Assist in the ProACTIVE Package, a suite of semi-autonomous driving innovations that can brake, accelerate and steer for you. Push the button and ProPILOT Assist can help you brake for cars ahead, accelerate to your preset pace, and help steer within your lane, even around some curves. To further support the driver, a Heads-Up Display ensures information is where you need it, when you need it.

EXTEND YOUR AWARENESS Heighten your abilities with advanced safety technologies in the ProACTIVE Package. Lane Departure Prevention helps you maintain your lane by easing your QX50 towards the center of the lane if you start to drift. Looking ahead, Predictive Forward Collision Warning, an INFINITI world-first technology, continuously monitors not only the vehicle directly in front of you but also the vehicle in front of that one, to warn you of danger.







### TRIM LEVELS & PACKAGES

### QX50 PURE

- · 2.0L VC-Turbo 4-cylinder 268-hp engine (Variable Compression Turbo)
- · Continuously Variable Transmission (CVT) transmission with manual shift mode
- · Forward Emergency Braking with Pedestrian Detection
- Predictive Forward Collision Warning
- LED automatic-on/off headlights
- LED signature daytime running lights
- · INFINITI InTouch<sup>TM</sup>- dual display system, with upper and lower 7-inch VGA LCD touch-screen displays
- · INFINITI Drive Mode Selector (Standard, Eco, Sport, or Personal)
- · RearView Monitor
- 6-speaker audio system with AM/FM/CD
- · Bluetooth® Hands-free Phone System and audio streaming
- · SiriusXM® Satellite Radio with 3-month complimentary trial access
- SiriusXM® Travel Link with 4-year complimentary trial access to weather, fuel prices, stocks, sports, and movie times
- USB connection port for iPod® interface and other compatible devices, plus 3 additional USB ports for charging

### INFINITI Intelligent Key with push button ignition

- Leatherette appointed seats
- 8-way power driver's and front passenger's seats and 2-way driver power lumbar support
- 60/40-split folding rear seat with slide and recline
- Leather-wrapped steering wheel with paddle shifters and leather-accented shifter
- 19" silver painted aluminum alloy wheels with
- 235/55R19 run-flat all-season tires Dual Zone Automatic Temperature Control System
- with rear seat vents
- Body-colored, manual folding and power adjustable outside mirrors
- Body-colored door handles with chrome accent and welcome light LED (front handles)
- Power rear liftgate
- Rear privacy glass
- Dual exhaust finishers
- Speed sensitive flat blade front windshield wipers
- Electronic parking brake
- Front-Wheel Drive or INFINITI Intelligent All-Wheel Drive

### QX50 LUXE


### Includes all QX50 PURE features, plus:

- Power sliding/tilt panoramic moonroof and power sliding sunshade
- Blind Spot Warning
- Auto dimming rear view mirror with HomeLink® Universal Transceiver
- Roof rails
- · LED front foa liahts
- Aluminum interior trim accents
- Front-Wheel Drive or INFINITI Intelligent All-Wheel Drive Optional Packages: 4

### QX50 ESSENTIAL

### Includes all QX50 LUXE features, plus:

- Leather-appointed seating
- INFINITI InTouch<sup>TM</sup> with Navigation with upper and lower 7-inch VGA LCD touch screens
- INFINITI InTouch<sup>TM</sup> Services with 6 months of safety, security and convenience services
- Around View® Monitor (AVM) with Moving Object Detection (MOD)
- Front and Rear Parking Sensors
- Remote Engine Start System
- Heated outside mirrors and rain sensing wipers
- Tri-Zone Automatic Temperature Control system
- Front-Wheel Drive or INFINITI Intelligent All-Wheel Drive Optional Packages: 1 2 3 5 6 7 8



### **PACKAGES**

### 1 Premium Audio

- · Bose® Performance Series 16-speaker Premium Audio System, including subwoofer
- · Bose® Performance Series metallic speaker grilles on tweeters

### 2 ProASSIST Package

- Backup Collision Intervention (BCI)
- Distance Control Assist (DCA)
- · Intelligent Cruise Control (ICC)
- Rear Cross Traffic Alert

### 3 ProACTIVE Package

### Requires ProASSIST Package.

- ProPILOT Assist with Steering Assist and Intelligent Cruise Control (Full-Speed Range with Hold)
- Head-Up Display
- Direct Adaptive Steering® (DAS)
- Blind Spot Intervention<sup>®</sup> (BSI)
- · Lane Departure Warning (LDW) and Lane Departure Prevention (LDP)
- · High Beam Assist (HBA) headlights

### 4 Heated Seats

Heated front seats

### 5 Premium Heat Package

- Heated front seats and steering wheel
- Dual-occupant memory system for driver's seat, steering wheel and outside mirrors
- · Outside mirrors with reverse tilt-down feature
- Power tilting and telescopic steering column

### 6 Tow Package

- · 3,000 lb. towing capacity
- Tow hitch, receiver and wiring harness
- · Oil cooler and radiator
- Tow ECU

### 7 Autograph Package

### Requires Sensory Package.

- · White premium grade semi-aniline leather seating
- · Seat auiltina stitch
- · Blue Ultrasuede® upper door, upper instrument panel, and center console lid accents
- Blue piping between white leather and blue Ultrasuede®

### 8 Autograph Package

### Requires Premium Audio & Premium Heat Packages.

- · 20-inch dark painted aluminum-alloy wheels with 255/45R20 run-flat all-season tires
- · Semi-aniline leather seating
- I-LED headlights (LED high/low beam)
- Adaptive Front Lighting system (AFS)
- Motion activated liftgate
- · Black Ultrasuede® upper door, upper instrument panel, and center console lid accents\*
- Brown Leatherette upper door, upper instrument panel and center console lid accents, with Wheat/Brown interior only
- Ultrasuede® headliner, A-pillars, and B-pillars\*\*
- Extended LED interior ambient lighting
- Natural Maple Wood interior trim accents · 2-way passenger power lumbar support
- · Climate-controlled front seats
- Rear side window sunshades
- · Advanced Climate Control System (ACCS) with autorecirculation, Plasmacluster® air purifier and Grape Polyphenol Filter